Minimum Disclosure Document





# Granate BCI Money Market Fund (B) Managed by Granate Asset Management (Pty) Ltd - Authorised FSP 46189

31 August 2023

STeFI Composite Index

None

### **Investment objective**

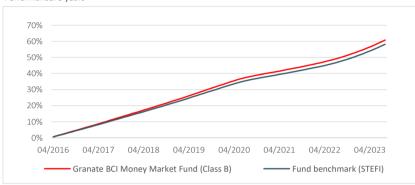
The fund objective is to obtain as high a level of current income as is consistent with capital stability and liauidity.

#### **Investment policy**

The Granate BCI Money Market Fund is a local money market portfolio that provides investors with a medium whereby they can obtain undivided participation in a diversified portfolio of money market instruments and assets in liquid form. The primary objective of the portfolio is to obtain a high level of current income as is consistent with capital stability and liquidity. Capital gains will be of an incidental nature. The portfolio may include interest rate swap transactions for efficient portfolio management purposes.

#### Performance (net of fees)

#### Performance: 5 years



The investment performance is for illustrative purposes only.

Cumulative	1 year	3 years	5 years	10 years	Since inception
Fund	7.33%	16.52%	33.90%	-	60.78%
Benchmark	7.29%	16.34%	32.92%	-	58.17%
Annualised					
Fund	7.33%	5.23%	6.01%	-	6.61%
Benchmark	7.29%	5.18%	5.86%	-	6.38%

Inception date: 03 Feb 2020

Effective 25/03/2022: Manager change from Sanlam Collective Investments. Name change from Granate SCI Money Market Fund. Annualised return is the weighted average compound growth rate over the period measured.

#### Risk statistics

Fund	1 year	3 year
Standard deviation	0.25%	0.45%
Maximum drawdown	0.47%	0.28%

#### **Highest and lowest**

Cale	ndar-year performance since inception	
Hig	n .	7.98%
Lov	,	3.88%

### Monthly returns (%)

	Jan	Feb	Mar	Apr	May	Jun	Jul	Aug	Sep	Oct	Nov	Dec	YTD
2023	0.6	0.5	0.6	0.7	0.7	0.6	0.7	0.7					5.2
2022	0.3	0.3	0.2	0.4	0.4	0.2	0.4	0.5	0.5	0.5	0.5	0.5	5.3
2021	0.3	0.3	0.2	0.3	0.3	0.3	0.3	0.3	0.3	0.3	0.3	0.3	3.9
2020	0.6	0.6	-1.1	0.6	0.5	0.5	0.4	0.4	0.3	0.3	0.3	0.3	5.6
2019	0.6	0.6	0.7	0.6	0.6	0.6	0.6	0.6	0.6	0.6	0.6	0.6	7.6
2018	0.6	0.6	0.9	0.6	0.6	0.6	0.6	0.6	0.6	0.6	0.6	0.6	7.6
2017	0.7	0.6	0.7	0.7	0.7	0.7	0.7	0.6	0.6	0.6	0.6	0.6	8.0

# **Fund information**

#### Portfolio managers Vaneshen Naidoo Launch date 01 April 2016 Portfolio value R227 534 488 NAV price (fund inception) 100 cents NAV price as at month end 100 cents JSE code RSMMB ISIN number 7AF000215869 ASISA category SA Interest Bearing Money Market

Daily Valuation 12:00

Valuation time Transaction time 11 30 Regulation 28 Yes

#### Fee structure

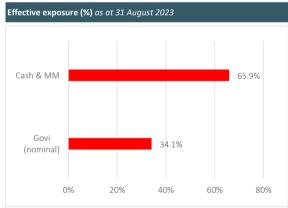
Fund benchmark

Minimum investment amount

Annual service fee	0.25% (ex. VAT)
Performance fee	None
Total expense ratio (TEP)	Jun 22: 0 24% /E

Jun 23: 0.34% (PY: 0.34%) Jun 23: 0.00% (PY: 0.00%) Performance fees incl in TER Portfolio transaction cost Jun 23: 0.00% (PY: 0.00%) Total investment charge Jun 23: 0.34% (PY: 0.34%)

# **Portfolio holdings**

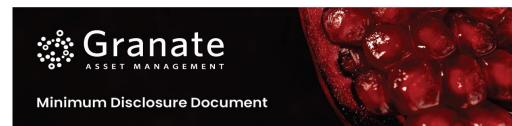


May not add up to 100% due to rounding.

Top holdings (%) as at 31 August 2023	
SSN207 9.4% 131023	11.1%
SSN204 9.392% 260923	6.7%
NED 9.433% 070923	4.5%
NED 9.45% 150923	4.5%
NED 9.333% 101123	4.4%
SHP 8.815% 051023	4.4%
INVESTEC CALL 8.05%	3.0%
WHL03 10.04000% 021023	2.7%
TN23 10.80% 061123	2.3%
NED 8.65% 061123	2.3%

GRANATE BCI MONEY MARKET FUND (B) 1 OF 2

www.granate.co.za Date of Issue: 14 September 2023





# Granate BCI Money Market Fund (B)

Managed by Granate Asset Management (Pty) Ltd - Authorised FSP 46189

31 August 2023

#### Information and disclosures

#### Risks

Certain investments - including those involving futures, options, equity swaps, and other derivatives - may give rise to substantial risk and might not be suitable for all investors. Where foreign securities are included in the portfolio there may be additional risks such as potential constraints on liquidity and repatriation of funds, macroeconomic risk, political risk, foreign exchange risk, tax risk, settlement risk as well as potential limitations on the availability of market information.

### Total expense ratio (TER)

Please note: a higher TER ratio does not necessarily imply a poor return, nor does a low TER imply a good return. The current TER cannot be regarded as an indication of future TERs. Transaction costs are necessary for administering the fund and impact fund returns. The portfolio Transaction Cost (TC) should not be considered in isolation as returns may be impacted by many other factors over time including market returns, the type of fund, the investment decisions of the investment manager and the TER. The prior year (PY) TER and TC calculations are based on the portfolio's direct costs for the financial year ended 30 June 2023, while the ratio and cost calculations are based on the most recent published figures, being 30 June 2023. All TER data percentages include VAT.

#### Effective annual cost

Boutique Collective Investments adopted the ASISA Standard on Effective Annual Cost (EAC). The EAC measure allows you to compare charges on your investments as well as their impact on your investment returns prior to investing. For further information regarding the ASISA Standard on Effective Annual Cost and access to the EAC calculator, please visit our website at www.bcis.co.za. BCI calculates the EAC as per the ASISA Standard for a period of three years up until the most recent TER reporting period.

#### Monthly fixed admin fee

R15 ex. VAT which will apply to all direct investor accounts with balances of less than R100 000 at month end, unless an investor transacts online, in which case no such fee will be levied.

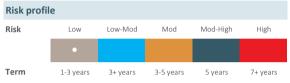
Total expense ratio (TER)	Transaction Cost (TC)	Total investment charge (TER + TC)
0.34%	0.00%	0.34%
of the value of the fund was incurred as expenses relating to the administration of the fund.	of the value of the fund was incurred as costs relating to the buying and selling of the assets underlying the fund.	of the value of the fund was incurred as costs relating to the investment of the fund.

#### FAIS conflict of interest disclosure

Please note that your financial adviser may be a related party to the co-naming partner and/or BCI. It is your financial adviser's responsibility to disclose all fees he/she receives from any related party. The portfolio's TER includes all fees paid by the portfolio to BCI, the trustees, the auditors, banks, the co-naming partner, underlying portfolios, and any other investment consultants/managers as well as distribution fees and linked investment service provider (LISP) rebates, if applicable. The portfolio's performance numbers are calculated net of the TER expenses. The investment manager earns a portion of the service charge and performance fees where applicable. In some instances portfolios invest in other portfolios which form part of the BCI Scheme. These investments will be detailed in this document as applicable.

#### Income distribution (cpu)

S	ep-22	Oct-22	Nov-22	Dec-22	Jan-23	Feb-23	
	0.47	0.52	0.51	0.55	0.58	0.54	
M	ar-23	Apr-23	May-23	Jun-23	Jul-23	Aug-23	
	0.61	0.61	0.65	0.65	0.71	0.71	
Date of income declaration				Monthly			
Date of income payment				2nd day of new month			



#### Low risk

This portfolio has no equity exposure or in some cases up to 10% equity exposure, resulting in low-risk, stable investment returns. Where the asset allocation contained in this MDD reflects offshore exposure, the portfolio is exposed to currency risks.

The portfolio is exposed to default and interest rate risks.

The portfolio is suitable for shorter-term investment horizons.

#### Investment manager

# Granate Asset Management (Pty) Ltd is an authorised financial services provider FSP 46189.

Additional information, including application forms, annual or quarterly reports, can be obtained from BCI free of charge or

can be accessed on our website: www.bcis.co.za.

Valuation takes place daily and prices can be viewed on our website or in the daily newspaper.

Actual annual performance figures are available to existing investors on request.

Upon request the manager will provide the investor with quarterly portfolio investment holdings reports.

#### Management company information

## Boutique Collective Investments (RF) (Pty) Limited

Catnia Building, Bella Rosa Village, Bella Rosa Street, Bellville, 7530 Tel: +27 (0)21 007 1500/1/2

Email: clientservices@bcis.co.za

#### Custodian/trustee information

### The Standard Bank of South Africa Limited

Tel: +27 (0)21 441 4100

#### Disclaimer

www.granate.co.za

Boutique Collective Investments (RF) (Pty) Ltd ("BC") is a registered Manager of the Boutique Collective Investments Schemes, approved in terms of the Collective Investments Schemes Control Act, No 45 of 2002 and is a full member of ASSA. Collective Investment Schemes may go up or down and past performance is not necessarily an initiation of future performance. Bcl does not guarantee the capital or the return of a portfolio. Collective Investments are traded at ruling prices and can engage in borrowing and scrip lending. A schedule of fees, charges and maximum commissions is available on request. BCl reserves the right to close the portfolio to new investors and reopen certain portfolios from time to time in order to manage them for efficiently. Additional information, including application forms, annual or quarterly reports can be obtained from BCl, free of charge. Performance figures quoted for the portfolio are from Morningstar, as at the date of this minimum disclosure applicable, the actual investment part of the portfolio are from the ex-dividend date. Actual investment part of the sex of the portfolio are from the post of the portfolio and the post of the post of

GRANATE BCI MONEY MARKET FUND (B) 2 OF 2

Date of Issue: 14 September 2023